

## Quartz Countertops



## RUSTIC

The collection is influenced by warm earthy tones that are found in the mountains. This collection embraces the subdued hues while providing an informal elegance with its simplicity.

#### DESCRIPTION

Quartz stone is one of nature's hardest minerals, and through revolutionary technology we have created a modern, natural, and luxurious surface that is non-porous, stain resistant, and practically maintenance free. Quartz stones are the ideal and most practical choice for multifamily applications. We offer slabs as well as pre-fabricated and fully-fabricated countertops for easy installation.

#### COMPOSITION

DESCRIPTION	RATIO
Unsaturated Polyester Reson	10% - 15%
Fine Quartz Powder, Titanium Dioxide	~30%
Pigment	3%
Fine Quartz Sand	52% - 57%
Curing Agent, Coupling Agent, Cobalt Water	Trace
Brightening Agent	0.10%

#### TESTING

DESCRIPTION	STANDARD
Absorption	ASTM C97
Density	ASTM C97
Mohr's Hardness	EN 101:199
Compressive Strength	ASTM C17
Stain Resistance (Polished)	ANSI Z124
Chemical Resistance (Polished)	ANSI Z124.
Temperature Resistance	NSF/ANSI
Food Suitability	NSF/ANSI
Chemical Emissions	UL 2818-20

M C97/C97M-15 M C97/C97M-15 101:1991 TM C170/C170M-15B SI Z124.6-2007 SI Z124.6-2007 F/ANSI 51 F/ANSI 51 2818-2013

Pass (0.03%) Pass (2287 kg/m3) Pass (7) Pass (Dry: 234 MPa) Pass (R=56, D=0.04-mm) Pass (Unaffected) Pass (572 deg. F) Pass Pass

RESULT



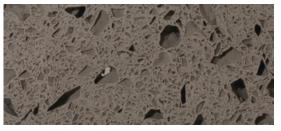
#### 3013 Cliff Tan




3014 Highland Taupe



3012 Mountain Ridge Brown



3010 Rocky Grey



For more information, visit us at www.wagonway.com

3011 Peak Grey



# Quartz Countertops



## RUSTIC

#### **STANDARD SIZES**

ТҮРЕ						
Kitchen	108-in x 26-in	96-in x 26-in	78-in x 26-in	70-in x 26-in	48-in x 26-in	
Penninsula	108-in x 26-in	96-in x 26-in	78-in x 26-in	70-in x 26-in	48-in x 26-in	
Island	108-in x 44-in	108-in x 42-in	96-in x 40-in	96-in x 36-in	72-in x 36-in	
Vanity	73-in x 22-in	61-in x 22-in	49-in x 22-in	37-in x 22-in	25-in x 22-in	
Large Slab 118-in x 55-in (Standard) 126-in x 63-in (Jumbo)						

#### THICKNESS OPTIONS

Available in both 2-cm and 3-cm thickness options.

#### **EDGING OPTIONS**

Full Bullnose, Demi Bullnose, Eased, 1/4 Top & Bottom Round, Top Bevel, & Double Bevel.

#### INSTALLATION

Install in accordance with Wagonway Installtion Instructions.

#### WARRANTY

Wagonway product warranty includes up to 7-year light commercial. Please visit www.wagonway.com for full warranty details.

#### LEAD TIME


The lead time is 90 days from order placement.

#### **BENEFITS**






3012 Mountain Ridge Brown



3010 Rocky Grey





#### 3013 Cliff Tan



#### 3014 Highland Taupe



3011 Peak Grey